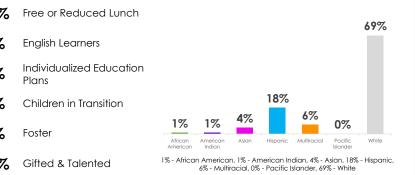
Galena High School



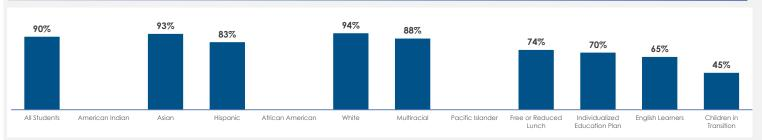




Our Student Demographics

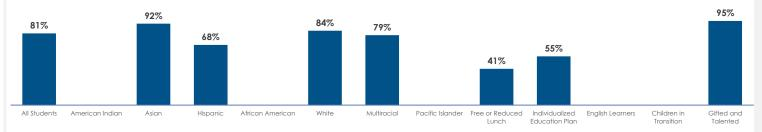


2023 Graduation

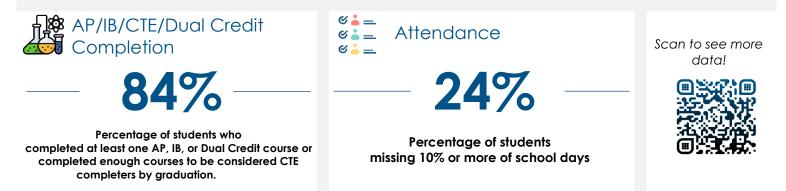


Graduation (2023): 90% - All Students, * - American Indian, 93% - Asian, 83% - Hispanic, * - African American, 94% - White, 88% - Multiracial, * - Pacific Islander, 74% - Free or Reduced Lunch, 70% - Individualized Education Plan, 65% - English Learners, 45% - Children in Transition

10th Grade Combined Core Credit Attainment



10th Grade Combined Core Credit Attainment (2022-2023): 81% - All Students, * - American Indian, 92% - Asian, 68% - Hispanic, * - African American, 84% - White, 79% - Multiracial, * - Pacific Islander, 41% - Free or Reduced Lunch, 55% - Individualized Education Plan, * - English Learners, * - Children in Transition, 95% - Gifted and Talented



* Data are intentionally left blank when the student population that makes up the data point are less than 10 (N < 10).